
GT16 Series

Subminiature Connectors for coaxial cables

Several types and configurations: In-line, board mounted, combinations of coaxial cable with signal/power. Multi-position and color/ keying variations. >



Features

- Cost efficient termination
 - Highly efficient and reliable single motion "Twin crimp™" termination allows high volume production with semi-automatic equipment.
- Space-saving Design
- Lock-release latching system
- Shock / vibration resistant electrical connections
- Verification of the full contact insertion
- Excellent High Frequency Performance Refer to V.S.W.R. data on the following pages.

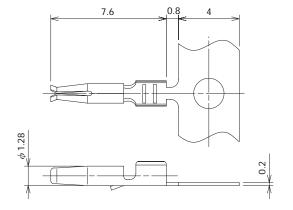
Applications

In-car communication, car sensors (temperature, pressure), automotive audio systems, GPS antenna systems, RACS antenna audio/video antenna systems, CRT displays, medical and measuring instrumentation, variety of communication equipment, office automation equipment, LAN systems.

F Connectors (Common Use)

Inner terminal

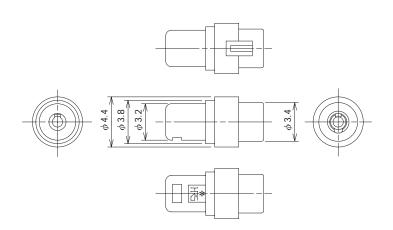




Part Number	CL No.	Conductor Size (AWG)	Material	Finish	Packaging
GT16-2428SCF	766-0001-2	AWG#24-28	Phosphor bronze	Tin plating	10,000 pieces per reel

Insulator (Common Use)



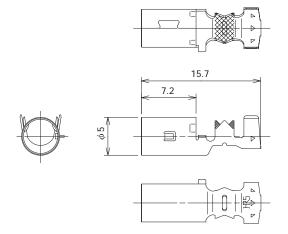


Part Number	CL No.	Material	Finish	Packaging
GT16-SC	766-0002-5	PBT	White	1

After Market

Outer terminal

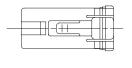


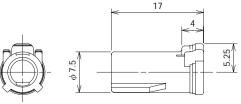


Part Number	CL No.	Applicable Cable	Material	Finish	Packaging
GT16-/1.6-2.9SC	766-0003-8	1.5D-2V or equivalent	Phosphor bronze	Tin plating	1

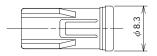
Housing











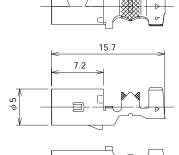
Part Number	CL No.	Material	Finish	Packaging
GT16-1S-HU	766-0004-0	PBT	Light gray	1

Genuine Market

• Outer terminal (Retainer Stopper Specification)





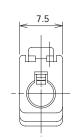


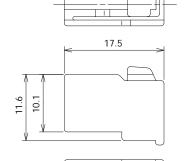
|--|

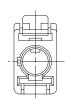
Part Number	CL No.	Applicable Cable	Material	Finish	Packaging
GT16C-/1.6-2.9SC	766-0012-9	1.5D-2V or equivalent	Phosphor bronze	Tin plating	1

Housing (Retainer Stopper Specification)





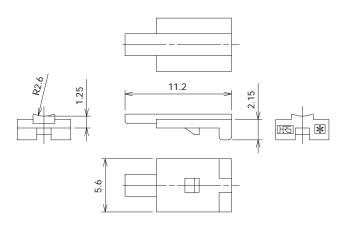




Part Number	CL No.	Material	Finish	Packaging
GT16C-1S-HU	766-0010-3	PBT	Light gray	1

Retainer



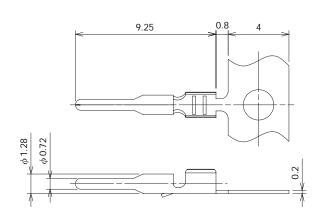


Part Number	CL No.	Material	Finish	Packaging
GT16C-1P/S-R	766-0011-6	PBT	Dark Gray	1

M Connectors (Common Use)

Inner Terminals



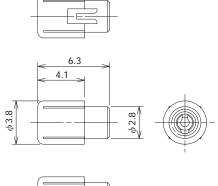


Part Number	CL No.	Conductor Size	Material	Finish	Packaging
GT16-2428PCF	766-0006-6	AWG#24-28	Brass	Tin plating	10,000 pcs. per reel
GT16-30PCF	766-0015-7	AWG#30	Brass	Tin plating	10,000 pcs. per reel

● Insulator (Common Use)







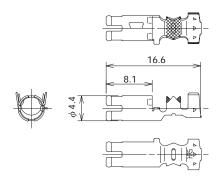


Part Number	CL No.	Material	Finish	Packaging
GT16-PC	766-0007-9	PBT	White	1

After Market

Outer terminals

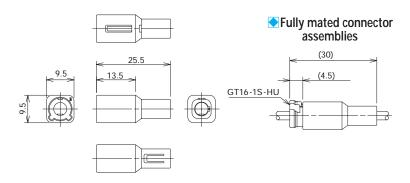




Part Number	CL No.	Applicable Cable	Material	Finish	Packaging
GT16-/1.6-2.9PC	766-0008-1	1.5D-2V or equivalent	Phosphor bronze	Tin plating	1
GT16-/0.7-1.5PC	766-0016-0	0.8D-2V or equivalent	Phosphor bronze	Tin plating	1

Housing



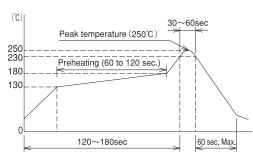


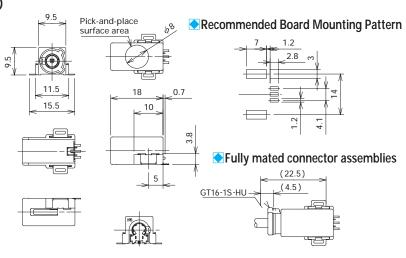
Part Number	CL No.	Material	Finish	Packaging
GT16-1P-HU	766-0009-4	PBT	Light gray	1

Printed Circuit Board Type (SMT Type)



▶ Recommended Reflow Temperature Profile



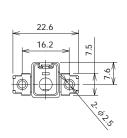


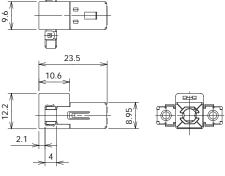
Part Number	CL No.	Material	Finish	Packaging	
GT16-1P-H	766-0005-3	PPS(Housing)	Color: Light gray		
		Phosphor bronze (Terminal)	Tin plating		
		Phosphor bronze (Terminal)	Tin plating		
		PPS (Insulator)	Color: Natural	'	
		Phosphor bronze (Shield plate)	Tin plating		
		Brass (Metal fitting)	Tin plating		

Genuine Market

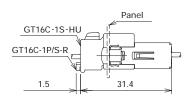
Panel Mounting Type

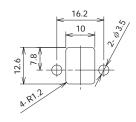


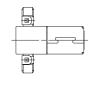








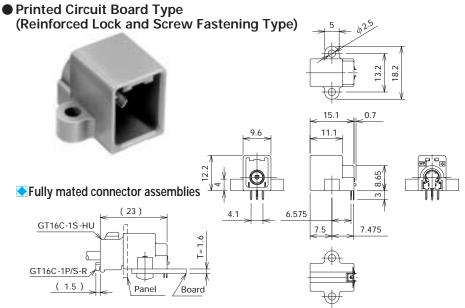




Part Number	CL No.	Material	Finish	Packaging
GT16CB-1PP-HU	1PP-HU 766-0017-2	PBT (Housing)	Color: Light gray	1
GTT0CD-TPP-HU		Copper alloy (Ground terminal)	Tin plating	1

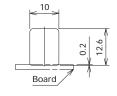
Note 1: Use mounting screws of M3 with nominal diameter 3L-6.

Note 2: Please use GT16- *-* PC type Outer terminals for insertion into this product.

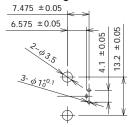


			Ψ	
Part Number	CL No.	Material	Finish	Packaging
	766-0013-1	PPS(Housing)	Color: Light gray	
		Phosphor bronze (Terminal)	Tin plating	
GT16C-1P-DS		Phosphor bronze (Terminal)	Tin plating	1
		PPS (Insulator)	Color: Natural	
		Phosphor bronze (Shield plate)	Tin plating	

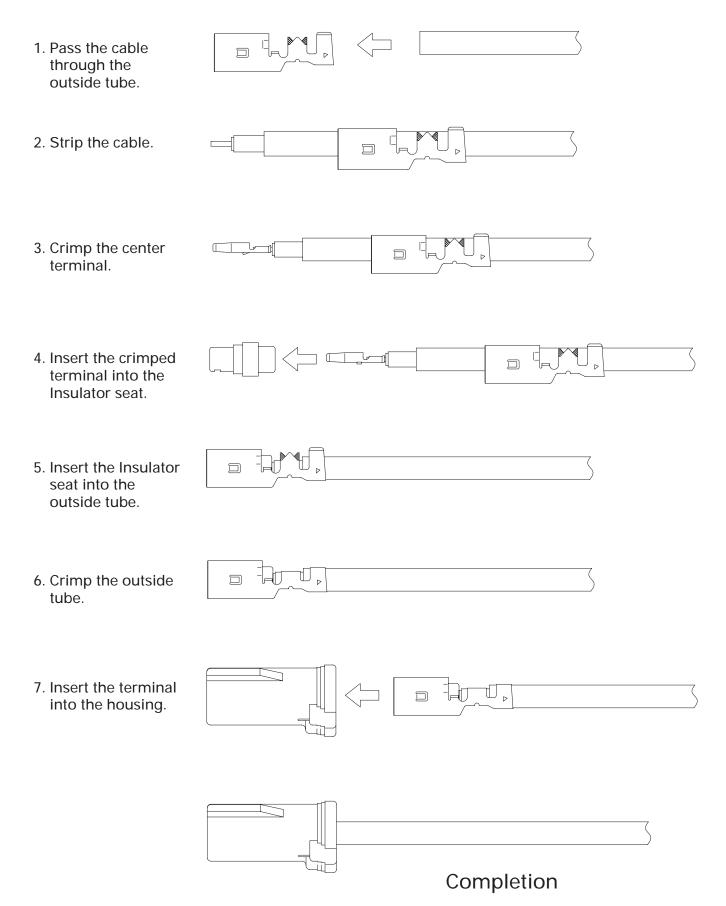
Note 1: Use mounting screws of M3 with nominal diameter 3L-6.



Recommended Board Mounting Pattern



◆Termination sequence



▶ F Connector Components Table

Inner Terminal	Insulator	Outer terminal	Housing	Retainer
GT16-2428SCF	GT16-SC	GT16-/1.6-2.9SC	GT16-1S-HU	
G116-24263CF G116-	G110-3C	GT16C-/1.6-2.9SC	GT16C-1S-HU	GT16C-1P/S-R

M Connector Components Table

Inner Terminal	Insulator	Outer terminal	Housing	Retainer
GT16-2428PCF	GT16-PC	GT16-/1.6-2.9PC	GT16-1P-HU	
GT16-30PCF	G110-PC	GT16-/0.7-1.5PC	GT16CB-1PP-HU	_

Printed (Circuit Board Type	
GT16-1P-H		
GT16C-1P-DS		

♦Tools

User's manuals are available. Please ask your Hirose Electric account representative.

Automatic Crimping Machine



Part Number CM-105

Hand Press

F Connectors	M Connectors
CT1/ 1C IIII	GT16-1P-HU
GT16-1S-HU	GT16-1P-H
CT1/ C 1C 1III	GT16CB-1PP-HU
GT16C-1S-HU	GT16C-1P-DS

ItemSpecificationRemarksSpecification1.5tonStroke Length30mmNumber of strokes200spm (50Hz)240spm (60Hz)Weight75kgMotor0.2kWAC100V

2,000 ~ 4,000/H

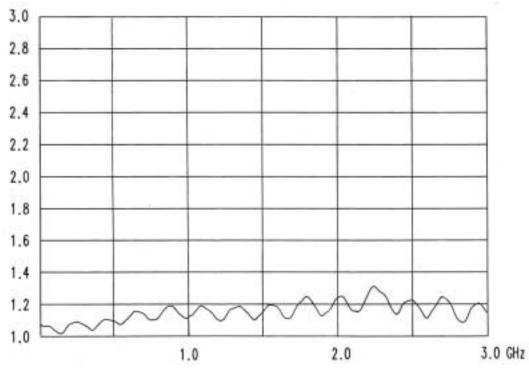
Specifications

Crimping speed

^{*} Crimp height setting tables are available for each cable type. Please contact your nearest Hirose Electric account representative. Different cables will require different crimp height settings.

Test Data (Using 1.5D-2W Type cable)

High Frequency Characteristics (V.S.W.R.)



Typical data using fully assemblied and connected GT16-1P-HU and the GT5-1S-HU.